



PREVENTION

Fire Safety in the Home Home Fire Safety Visit Referral Awareness Session







Aims & Objectives..



• <u>Aim</u>

Objectives

That all practitioners and professionals will be aware of how to identify, assess and promote the safety and wellbeing of their service users at risk of a fire, fire death or serious injury. To clearly recognise the individuals that are at risk of harm due to fire.

To identify relevant hazards, risks, traits and factors within the home that increase the likelihood and severity of an emergency.

Recognise your role in the prevention of fires by referring vulnerable members of the community to HWFRS for a Home Fire Safety Visit (HFSV)

Your Prevention team ...



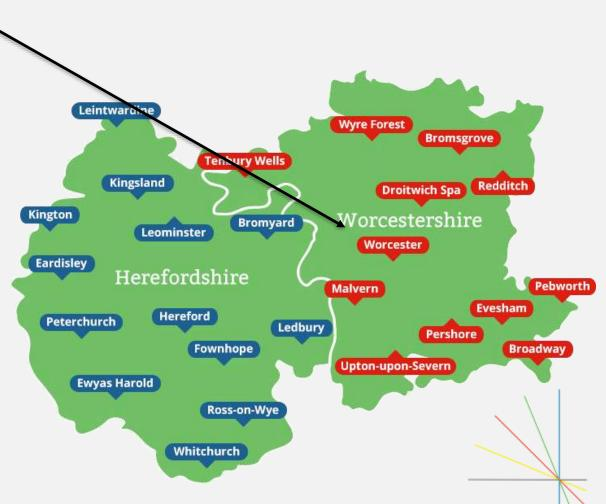
PREVEN

Prevention Team based at Worcester Fire Station

2 Signposting and Safeguarding Leads covering both counties

3 Prevention Engagement Officers (PEO's) based North/South and West responsible for partnership working

4 Prevention Technicians responsible for completing HFSV's along with Wholetime crews...





How many of you have working smoke alarms?

> When did you last test them?

How quickly can a fire develop?



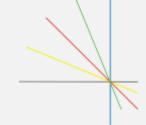






PREVENTIO

• Fire spreading video





Couple A: Doug recently Person B: Teenager discharged from hospital. who lives with Doris, his wife, is living parents. HFSV All of these people have tragically lost their lives in house fires in Collerefordshireoand Worcestershireer, previous incidents near poor mobility. Several address but no direct visits by FRS for home intervention. Unsure if safety visits. Working Alarms in property alarms fitted

Vulnerability Factors?



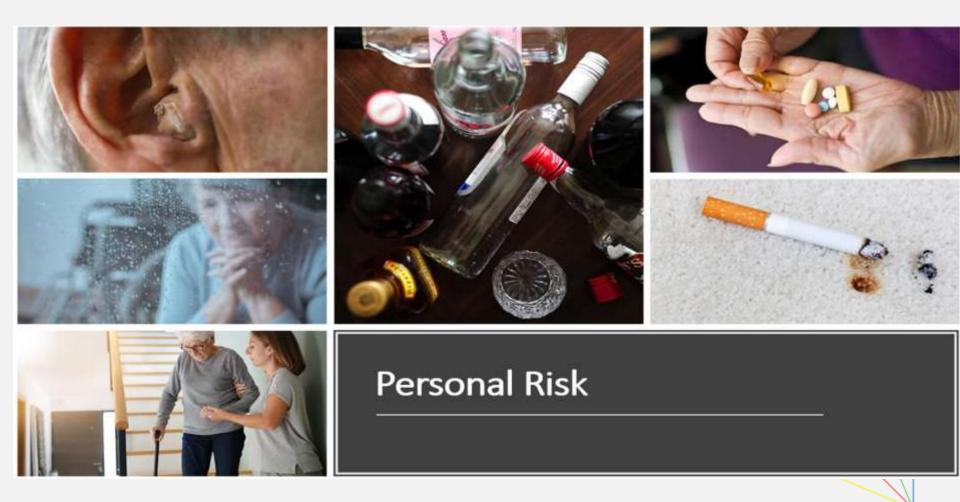
PREVENTION



© Hereford & Worcester Fire and Rescue Service

Personal Risk





© Hereford & Worcester Fire and Rescue Service

Vulnerability Factors



PREVENTION

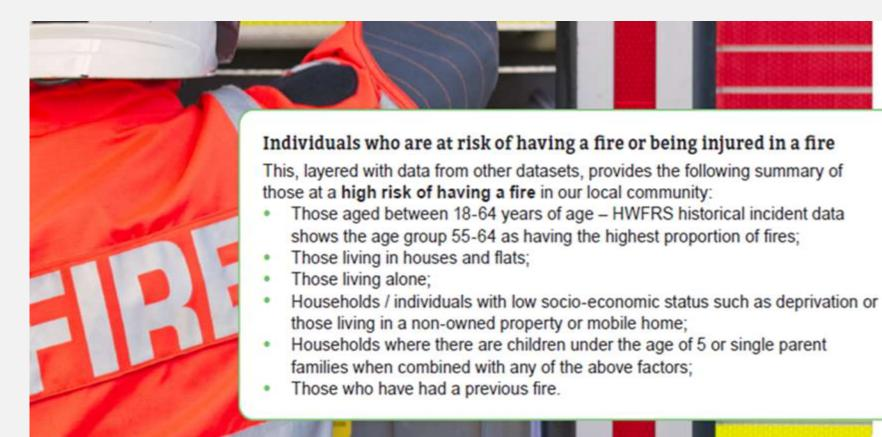
Individuals who at risk of a fire fatality

National Home Office Data for fire fatalities and injuries state that there are factors that put individuals at a higher risk of dying in a fire. The following summary identifies individuals who are at a high risk of dying in a fire in our local community:

- Those over the age the age of 65, particularly when combined with pre-existing mental or physical impairment including frailty / dementia;
- Males (particularly when combined with other risk factors);
- Those with reduced mobility;
- Those living alone;
- Those who smoke, particularly when combined with poor mobility or other health conditions or where careless smoking is identified;
- Those with a disability or long-term health condition including hearing, sight or cognitive impairment;
- Those with a mental and/or physical impairment caused by alcohol and/or drugs.

Vulnerability Factors





Recognising the risk



PREVENTION



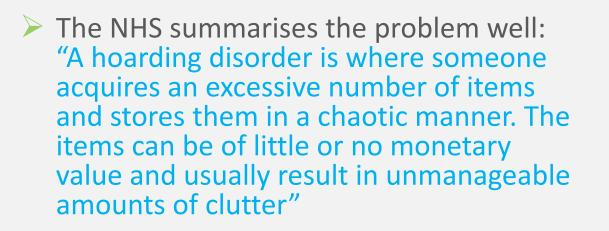
Environmental Risk







Hoarding...



Not a life style choice

- > High risk of significant harm or death
- Significant risk to neighbours and other agencies..





PREVENT

Clutter image rating

- The Clutter Image Rating is a tool that helps standardize definitions of clutter by showing a series of images depicting rooms in various stages of clutter
- This allows the professional to select the image on the scale that best corresponds with the state of the main rooms in the home
- In general, rooms that are rated as picture 6 or higher indicate a probable hoarding problem and a revisit programme will be implemented...







- Mobility Issues/ability to self evacuate?
- How many rooms/floors affected?
- Access/Egress compromised?
- Ignition source concerns? eg smoking, concerns ref heating/electrics
- If there are additional vulnerabilities eg cognitive/physical/sensory impairments, children living in the property?
- Information can be recorded with Fire Control to increase Pre Determined Attendance and alert crews in an emergency attendance

Prevention



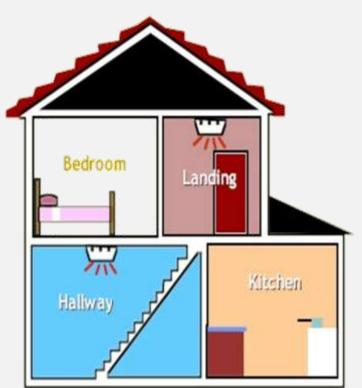
PREVEN



© Hereford & Worcester Fire and Rescue Service

Smoke, Heat & CO Alarms ...

- Minimum of one smoke alarm on each floor situated within escape routes
- Smoke alarms NOT placed within or near to bathrooms/kitchens
- Heat alarms, within kitchen/open plan area never within escape routes. For a heat alarm to activate, FIRE must be present
- CO alarms may be installed if there is evidence of old or poor heating appliances that have not been serviced...





Smoke, Heat & CO Alarms...



PREVENTION









© Hereford & Worcester Fire and Rescue Service

Hearing Impaired equipment ...

- For those that would not hear a standard smoke or CO alarm
- > All alarms are interlinked
- Vibrating pad and flashing strobe to alert user to alarm activation
- Numerous pads and strobes can be linked in to the system
- Not designed to replace a monitored system such as Telecare...







PREVEN

Hearing impaired alarms ...



PREVENTI

• Hearing impaired alarms video

Fire Retardant blankets ...

- Distributed on a need by need basis
- Designed to reduce the risk of a fire developing from dropped smoking materials
- For those with limited mobility where signs of burn marks from previous fires are evident
- For those that continue to smoke in bed despite advice especially if air flow mattresses or emollient cream are used






We also provide when needed..



PREVEN





- Oil filled electric radiators if there is no heating in a premise
- Strip adaptors to replace any unsafe equipment

Reducing the risk - advice



PREVENTION




Winter Warmth Packs



PREVENTION





Arson and JFS interventions ...

- External letter box/flaplock can be fitted
- Enhanced attendance from FRS with location of any "safe rooms" logged
- > Joint visits can be arranged
- Juvenile Firesetters targeted, age appropriate intervention by trained advisors exploring choices & consequences...







PREVE

Referral Process ...



Referra	al Form for	HOME	FIRE SAFE		EVENTION	
Title Last name	First	Date		of birth / Approx. age M / F		
Address		Telephone number (this number will be used to arrange an appointment)		Alternative name and telephone number if required to make appointment		
Post oode		-				
is the property:		NHS Number		First language		
Housing Association						
Privately rented		Are there any known risks to a lone HWFR3 worker?			Yes or no	
Owner occupied		If yes, please	fyes, please detail			
OP Name / Surgery						
Person completing form		Your signature				
Organisation you work for and what is your role?			Your phone number Your en		address	
Consent: Lunderstand that the personal information I have provided will be used for a Home File Bridgy Visit. I confirm that I have explained to the occupier that information they have theely provided will be used for HWPRS to conduct a Home File Safety Check.		Signature:			Date form completed	
Details about the occupier (Please	tick all that apply):					
Lives alone		Hearing Impairment				
Reduced mobility		Sight Impairment				
Alcohol / Substance misuse		Cognitive in	Cognitive impairment			
Smoker		History of previous fires				
Other risks (Please tick all that apply): Any fur Are there any working smoke alarms		ther Informat	lon that you feel is imp	ortant to this refer	ral provide details	
Burn marks on furniture / clothes						
High level hoarding / clutter						
Concerns with electrics						

Email: signposting@hwfire.org.uk or sign.posting@hwfire.ojsm.net Telephone: 0800 032 1166

Information recorded about you will be held securely in-line with the EU General Data Protection Regulation (ODPR) and Data Protection Act (DPA) 2018 by Hereford & Worcester Rire and Rescue Service and only be used for the purpose of resolving your referral. Professional Referrals can be made via email using the referral form or online using the QR code or website

Complete your FREE online Home Fire Safety Check now!



For further information about a FREE Home Fire Safety Visit call us on


0800 032 1155







"Working together, in partnership, to reduce the risk to those who are vulnerable, making every contact count whilst working together to save more lives..."



Any Questions?







© Hereford & Worcester Fire and Rescue Service





PREVENTION

Thank you.





